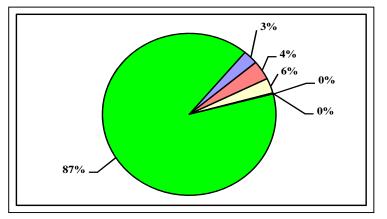
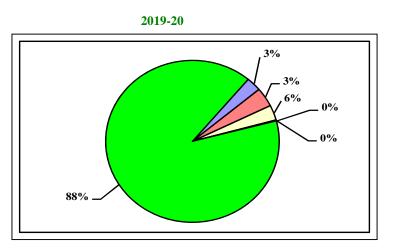


BOARD OF EDUCATION 2019-20 BUDGET TOTAL REVENUE BUDGET

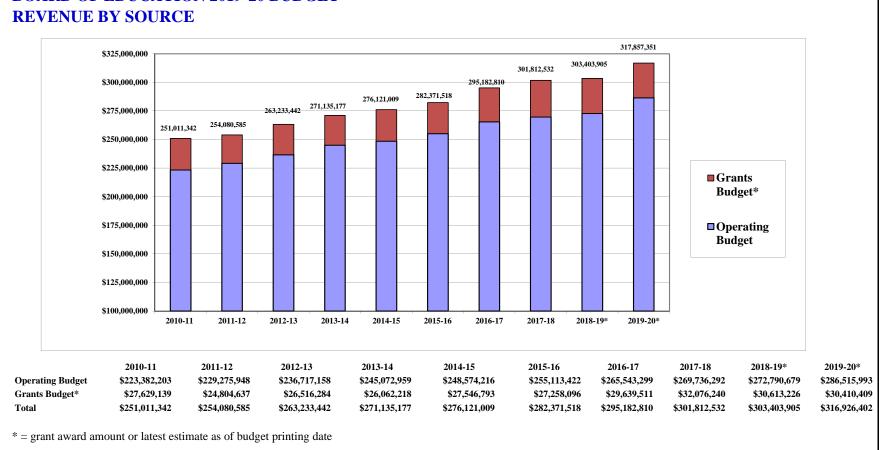




City of Stamford- Operating Budge	\$264,413,863	87.1%
State Grants	\$19,558,947	6.4%
Federal Grants	\$10,763,382	3.5%
State Entitlements	\$8,276,716	2.7%
Private and Other Grants	\$290,897	0.1%
Other Income	\$100,100	0.0%
Total Operating & Grant Budget	\$303,403,905	100.0%



City of Stamford- Operating Budget	278,139,177	87.8%
State Grants	\$19,489,397	6.1%
Federal Grants	\$10,581,262	3.3%
State Entitlements	\$8,276,716	2.6%
Private and Other Grants	\$339,750	0.1%
Other Income	\$100,100	0.0%
Total Operating & Grant Budget	\$316,926,402	100.0%



BOARD OF EDUCATION 2019-20 BUDGET

BOARD OF EDUCATION 2019-20 BUDGET GENERAL FUND REVENUE TO CITY OF STAMFORD

	2015-16 Actual	2016-17 Actual	2017-18 Actual	2018-19** Estimated	2019-20** Estimated
ENUE STATE OF CONNECTICUT					
Education Cost Sharing***	\$8,031,326	\$7,886,287	\$7,783,854	\$8,005,402	\$8,005,402
Public Transportation	\$89,059				
Non-Public Transportation	\$59,978				
Special Education Equity					
Vocational Agriculture Operating Grant****	\$205,518	\$261,653	\$271,314	\$271,314	\$271,314
TOTAL STATE REVENUE	\$8,385,881	\$8,147,940	\$8,055,168	\$8,276,716	\$8,276,716
HER REVENUE					
Tuitions	\$200,801	\$99,617	\$58,590	\$100,000	\$100,000
Miscellaneous	\$243	\$200		\$100	\$100
TOTAL OTHER REVENUE	\$201,044	\$99,817	\$58,590	\$100,100	\$100,100
TOTAL REVENUE	\$8,586,925	\$8,247,757	\$8,113,758	\$8,376,816	\$8,376,816
TOTAL OPERATING BUDGET	\$255,113,422	\$265,543,299	\$269,736,292	\$272,790,679	\$286,515,993
NET COST TO CITY	\$246,526,497	\$257,295,542	\$261,622,534	\$264,413,863	\$278,139,177

**= latest estimate based on best available information

***= does not include Alliance District Grant which is shown in Section 9 as "Grant Revenue"

****= does not include additional Vo-Ag supplement of \$87,022 which is shown in Section 9 as "Grant Revenue'