

Briceida Contreras Perez, Grade 11 Westhill High School



Anthony Lopez Salazar, Grade 2 Roxbury Elementary School


Revenue



Charlotte Saunders, Grade 12 Stamford High School

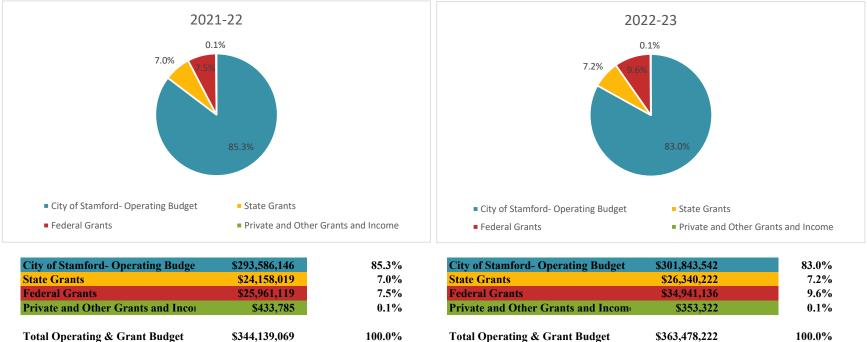


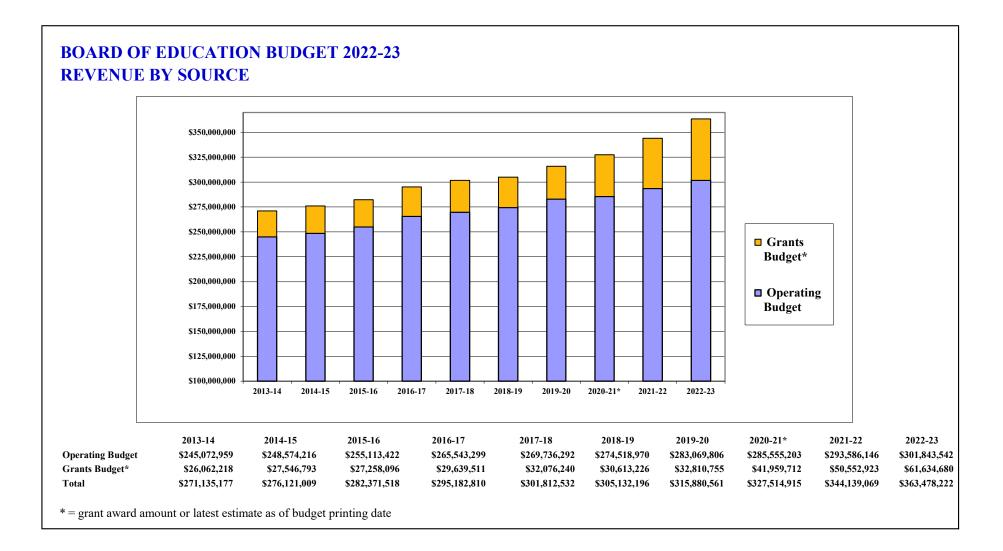
Annika Sahu, Grade 1 Westover Elementary School



Caio Peixoto, Grade 4 Northeast Elementary School

BOARD OF EDUCATION BUDGET 2022-23 TOTAL REVENUE BUDGET





BOARD OF EDUCATION BUDGET 2022-23 GENERAL FUND REVENUE TO CITY OF STAMFORD

	2018-19 Actual	2019-20 Actual	2020-21 Actual	2021-22 Estimated	2022-23** Estimated
REVENUE STATE OF CONNECTICUT					
Education Cost Sharing***	\$7,978,877	\$7,978,877	\$7,978,877	\$7,978,877	\$7,978,877
Public Transportation					
Non-Public Transportation					
Special Education Equity					
Vocational Agriculture Operating Grant****	\$314,029	\$413,422	\$413,422	\$421,690	\$421,690
TOTAL STATE REVENUE	\$8,292,906	\$8,392,299	\$8,392,299	\$8,400,567	\$8,400,567
OTHER REVENUE					
Tuitions	\$65,707	\$78,699	\$78,699	\$80,273	\$80,273
Miscellaneous					
TOTAL OTHER REVENUE	\$65,707	\$78,699	\$78,699	\$80,273	\$80,273
TOTAL REVENUE	\$8,358,613	\$8,470,998	\$8,470,998	\$8,480,840	\$8,480,840
TOTAL OPERATING BUDGET	\$274,515,970	\$283,069,806	\$285,555,203	\$293,586,146	\$301,843,542
NET COST TO CITY	\$266,157,357	\$274,598,808	\$277,084,205	\$285,105,306	\$293,362,702

**= latest estimate based on best available information

***= does not include Alliance District Grant which is shown in Section 9 as "Grant Revenue"

****= does not include additional Vo-Ag supplement which is shown in Section 9 as "Grant Revenue"